


TOOL INDUSTRIES, INC.

WB-WOOD BURRSTM





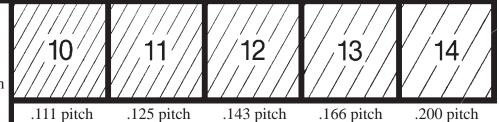
SETS ALSO AVAILABLE

PITCH REFERANCE CHART

5 teeth/in.

WB-WOOD BURRS

High Speed Steel Wood Burrs are designed specificaly for wood with a super coarse cut with a large radius in the bottom of the flutes for easy chip removal.



7 teeth/in.

MOST COMMON SHAPES USED



A. CYLINDRICAL SQUARE END



B. BALL



9 teeth/in.

C. CYLINDRICAL ROUNDED



8 teeth/in.

L. TAPERED



Q. OLIVE




6 teeth/in.

R. TREE (ROUNDED NOSE)

OTHER SHAPES AVAILABLE UPON REQUEST

TOOTH PATTERNS

WB-Wood Burrs™ are available in any of the four tooth patterns illustrated. These patterns must be special ordered, and will be supplied promptly.





SPIRAL





RASP or DIAMOND

For Assistance, Contact Your Local Dealer:

Severance Tool Ind. Inc. reserves the right that all prices and tools are subject to change or correction without notice.

Severance Tool Industries, Inc.

3790 Orange Street P.O. Box 1866 Saginaw, MI 48605



Phone: (989) 777-5500

Fax: (989) 777-0602

Bulletin # 60 Copyright © 2005 Severance Tool Ind. Inc.